ShowStopper 10x15 Tent (Thermal Imprint)

Item# **Deluxe:** 240661 thru 240672

OPTION_1

2 LOGOS ON 15' SIDES

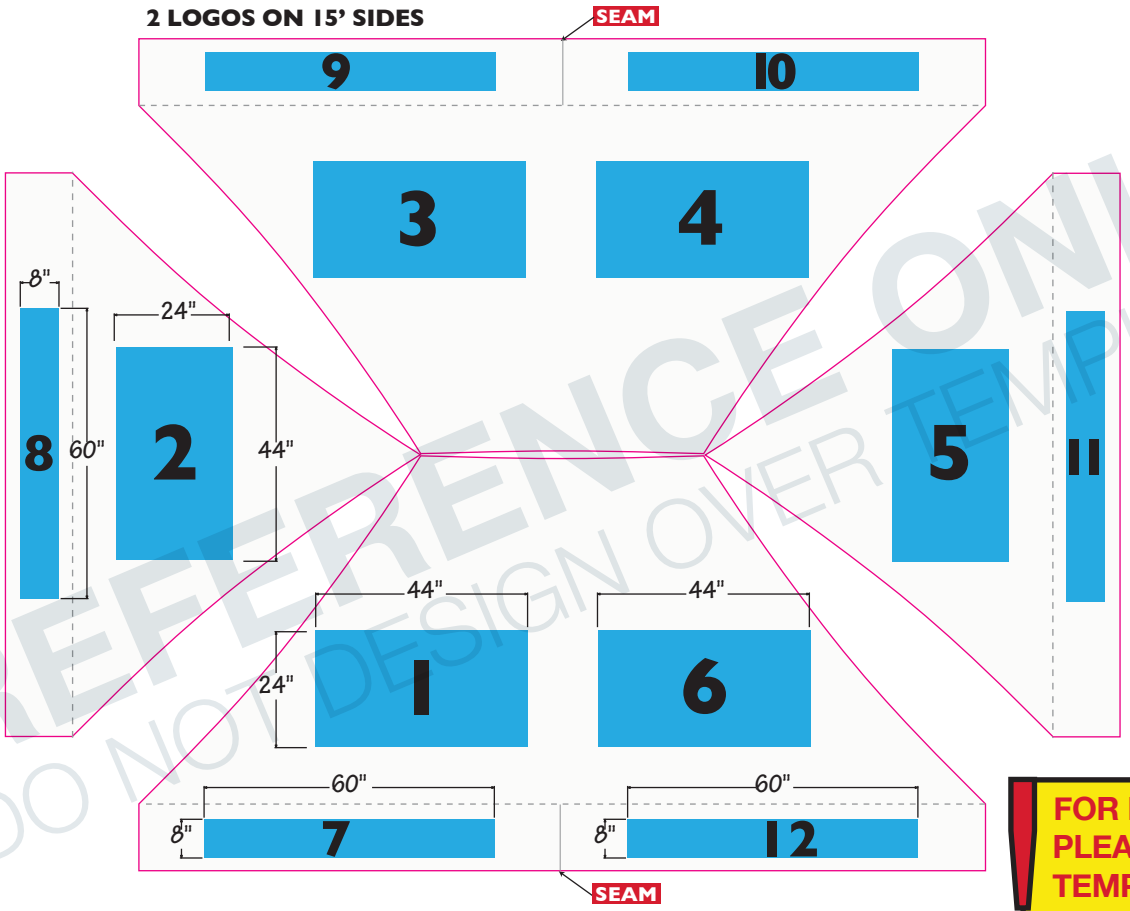

REFERENCE ONLY
DO NOT DESIGN OVER TEMPLATE

IMPRINT LOCATIONS: 1/2/3/4/5/6 = 24" h x 44" w
IMPRINT LOCATIONS: 7/8/9/10/11/12=8" h x 60" w

PAGE 1 of 3

FOR REFERENCE ONLY PLEASE USE FULL SIZE TEMPLATES ON PAGE 2 TO SET UP ARTWORK

- **All images must be embedded**
- **All fonts must be outlined.**

TEMPLATE KEY

= BLEED AREA
= FINISHED SIZE
= SAFE AREA

BLEED AREA

N/A
(no bleed on this product)

Area of art that is used for finishing product. Background color/image should extend into this area.

FINISHED SIZE

SEE TEMPLATE

Area of art that is visible after finishing product. Background color/image should extend into the bleed area.

SAFE AREA

PEAK MAX:	VALANCE MAX:
44"W x 24"H	60"W x8"H

Recommended area to place artwork. Artwork within this area will be safe from variance in cut of finished edge /stitch line.

- **Vector art Required.**
- **Minimum line thickness: 1/8"**
- **Minimum font size:1/4" (30pt) at full size.**

Using PMS colors in your art is recommended but an exact match cannot be guaranteed.

ACCEPTABLE FILE FORMATS:

Vector lines **Vector image**

- Adobe Illustrator (.ai, .pdf, .eps)
- All Fonts Outlined
- Images Embedded

Raster image

- Adobe Photoshop (.psd, .tif, .jpg)
- 200 DPI at 100% Scale

Updated: 04.12.13

ShowStopper 10x15 Tent (Thermal Imprint)

Item# **Deluxe:** 240661 thru 240672

OPTION_2

1 LOGOS ON 15' SIDES

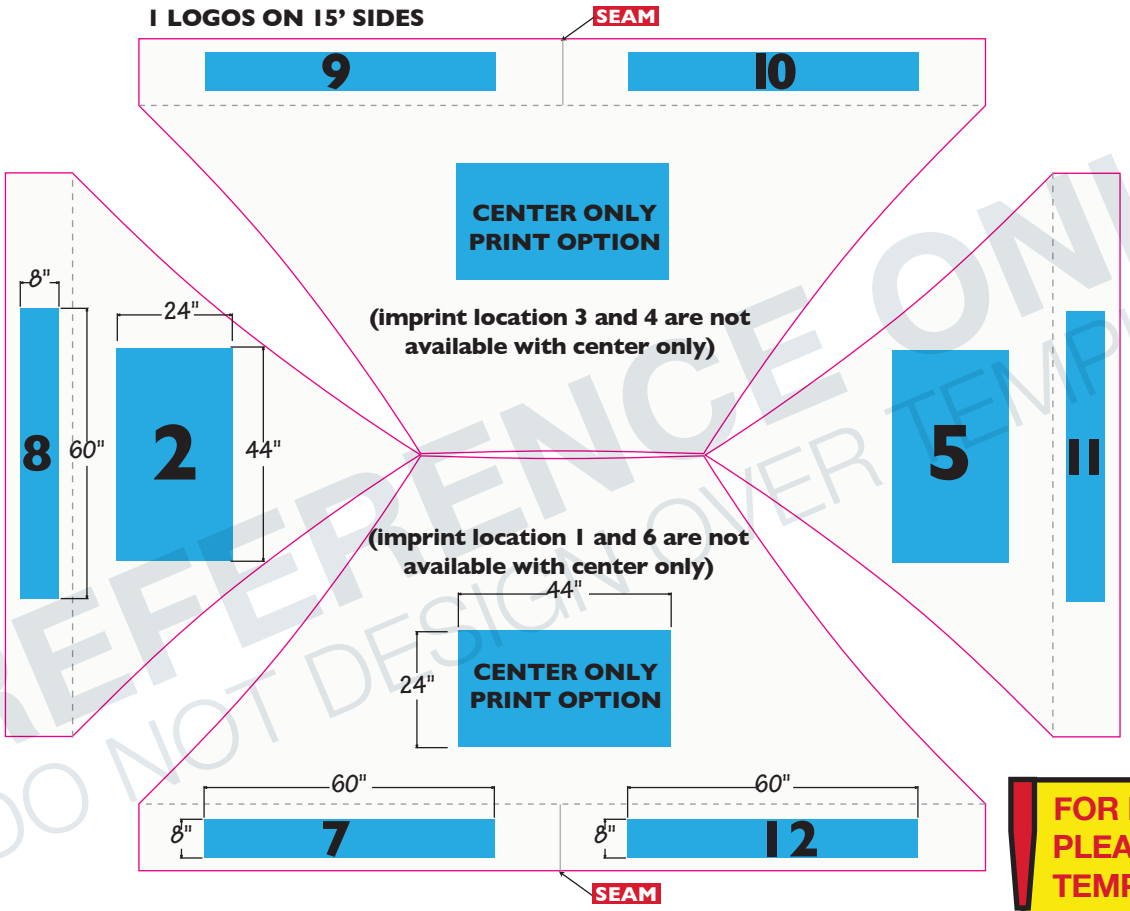

REFERENCE ONLY
DO NOT DESIGN OVER TEMPLATE

IMPRINT LOCATIONS: CENTER / 2/ 5= 24" h x 44" w
IMPRINT LOCATIONS: 7/8/9/10/11/12=8" h x 60" w

TEMPLATE KEY

= BLEED AREA
= FINISHED SIZE
= SAFE AREA

BLEED AREA
N/A
(no bleed on this product)

Area of art that is used for finishing product. Background color/image should extend into this area.

FINISHED SIZE
SEE TEMPLATE

Area of art that is visible after finishing product. Background color/image should extend into the bleed area.

SAFE AREA

PEAK MAX:	VALANCE MAX:
44"W x 24"H	60"W x8"H

Recommended area to place artwork. Artwork within this area will be safe from variance in cut of finished edge /stitch line.

FOR REFERENCE ONLY PLEASE USE FULL SIZE TEMPLATES ON PAGE 2 TO SET UP ARTWORK

- **Vector art Required.**
- **Minimum line thickness: 1/8"**
- **Minimum font size:1/4" (30pt) at full size.**

- **All images must be embedded**
- **All fonts must be outlined.**

Using PMS colors in your art is recommended but an exact match cannot be guaranteed.

ACCEPTABLE FILE FORMATS:

Vector lines **Vector image**

- Adobe Illustrator (.ai, .pdf, .eps)
- All Fonts Outlined
- Images Embedded

Raster image

- Adobe Photoshop (.psd, .tif, .jpg)
- 200 DPI at 100% Scale

Updated: 4.12.13

PLEASE NOTE:

TENT IS AT HALF SCALE.
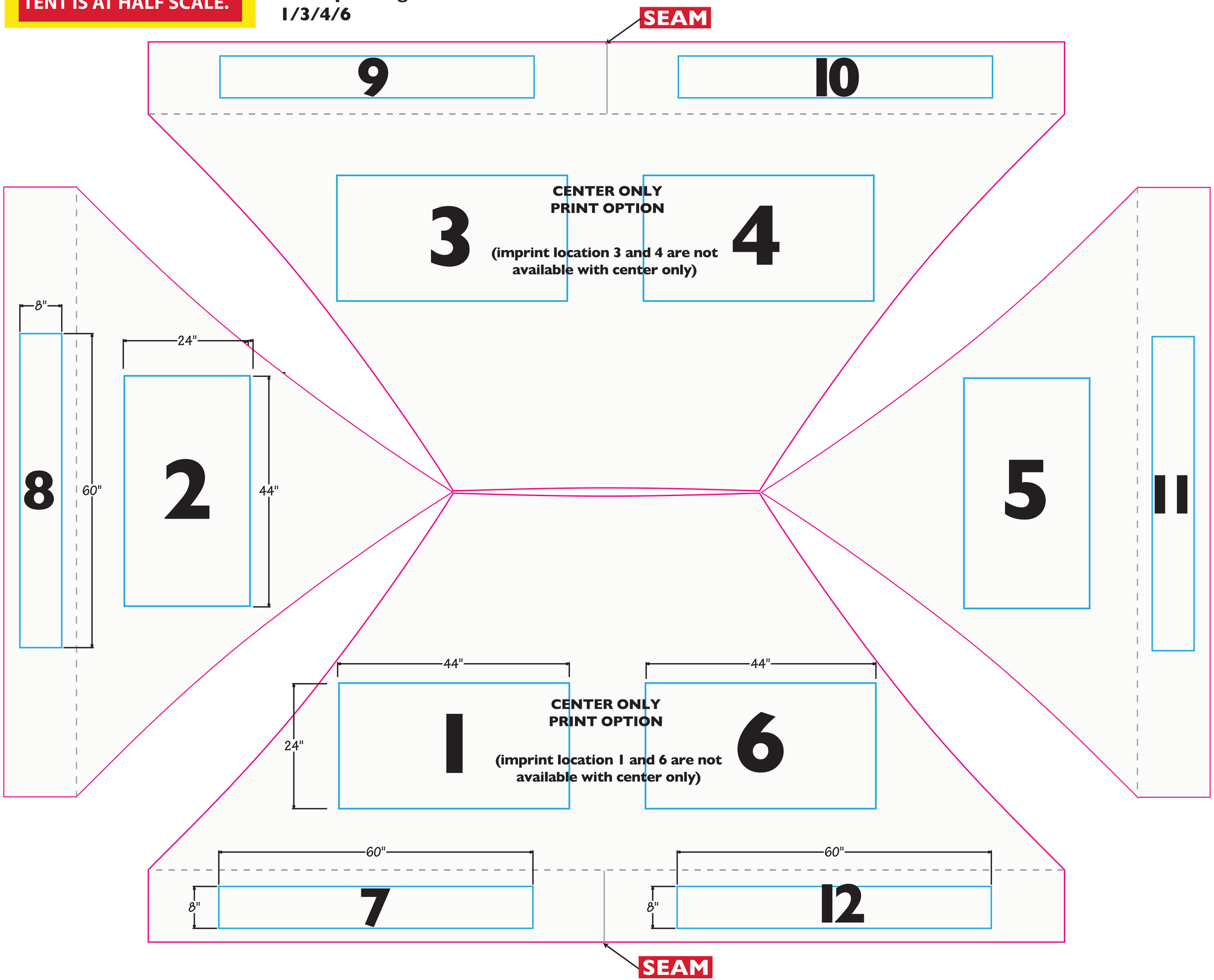
LOCATIONS NAMED "CENTER ONLY" dont allow for imprinting on locations: 1/3/4/6